METALS Channel

10 Dividend Paying Metals Stocks

http://www.metalschannel.com/

Metals Channel paired our coverage universe of metals stocks, with Dividend Channel's proprietary DividendRank formula, to bring you this list of 10 top ranked dividend paying metals stocks. The DividendRank formula considers a variety of data — dividend history & yield, book value, quarterly earnings — and compares it to the stock's trading data to come up with certain calculations about profitability and about the stock's valuation (whether we think it looks "cheap" or "expensive"). The result is this list of the top most "interesting" ideas that merit further research.

SLGN — KEY STATS

Name:	Silgan Holdings Inc
Stock buyback:	SLGN buyback
Website:	www.silganholdings.com
Sector:	Metals Fabrication & Products
Number of ETFs Holding SLGN:	120 (see which ones)

SLGN DIVIDEND HISTORY

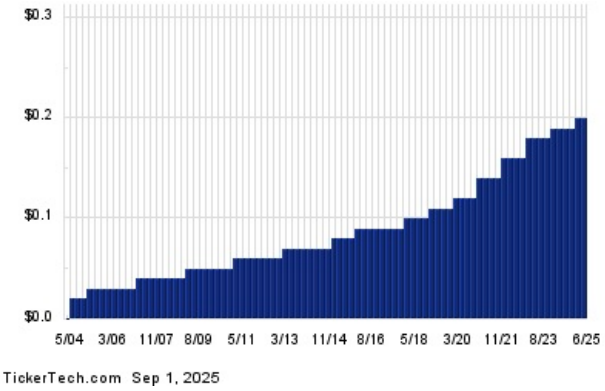

SLGN — 1.7% YIELD

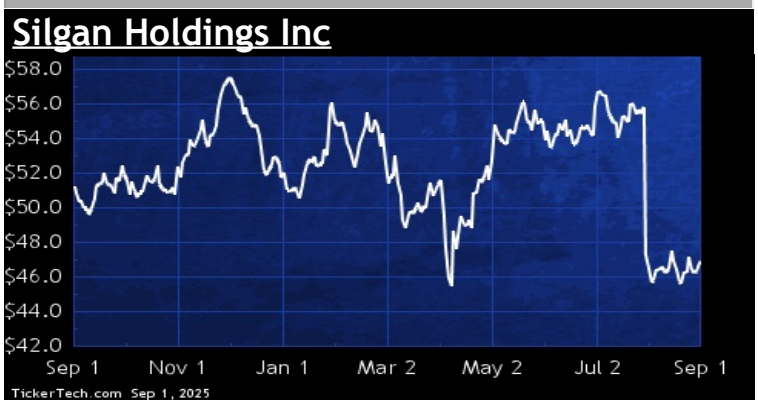

Silgan Holdings Inc. is a manufacturer of sustainable rigid packaging solutions for essential consumer goods products. Co.'s segments include dispensing and specialty closures, metal containers and custom containers. The dispensing and specialty closures segment manufactures and sells dispensing systems and specialty closures for fragrance and beauty, food, beverage, personal and health care, home care and lawn and garden products. The metal containers segment is engaged in the manufacture and sale of steel and aluminum containers for pet and human food and general line products.

WS — KEY STATS

Name:	Worthington Steel Inc
Website:	www.worthingtonsteel.com
Sector:	Metals Fabrication & Products
Number of ETFs Holding WS:	95 (see which ones)

WS DIVIDEND HISTORY

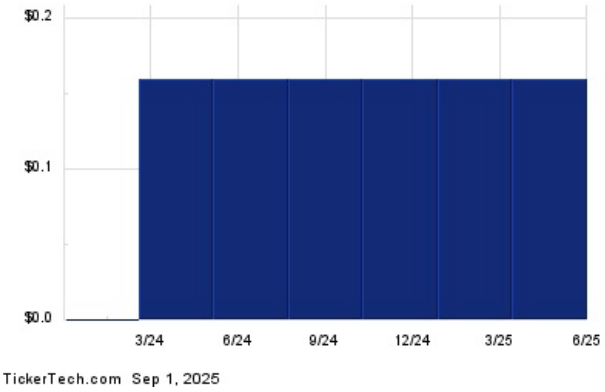

WS — 1.9% YIELD

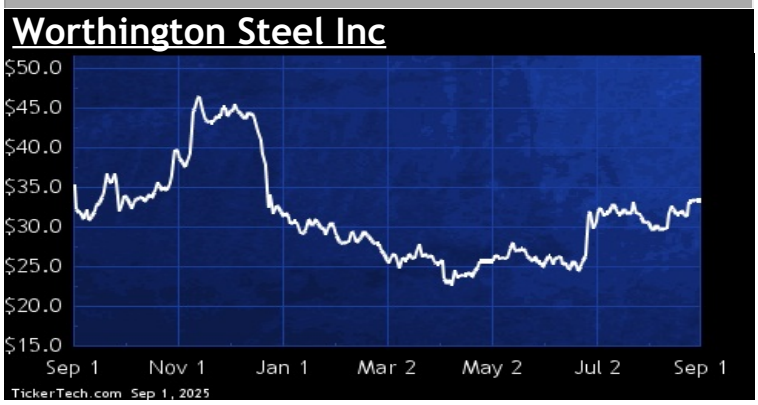

Worthington Steel is a steel processing company. Co. is engaged in the carbon flat-rolled steel processing, electrical steel laminations and laser welding solutions in North America.

CSL — KEY STATS

Name:	Carlisle Companies Inc.
Stock buyback:	CSL buyback
Website:	www.carlisle.com
Sector:	Metals Fabrication & Products
Number of ETFs Holding CSL:	219 (see which ones)

CSL DIVIDEND HISTORY

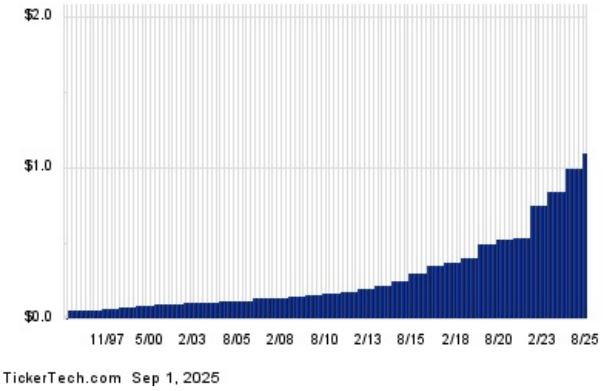

CSL — 1.1% YIELD

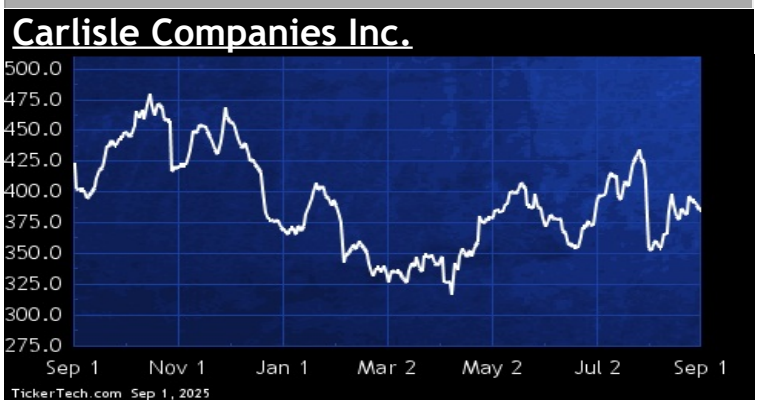

Carlisle Companies Incorporated is a manufacturer and supplier of building envelope products and solutions that enable energy efficiency in buildings. Co. operates through two segments: Carlisle Construction Materials (CCM) and Carlisle Weatherproofing Technologies (CWT). The CCM segment produces a complete line of single-ply roofing products and warranted roof systems and accessories for the commercial building industry, including ethylene propylene diene monomer (EPDM), thermoplastic polyolefin (TPO) and polyvinyl chloride (PVC) membrane, polyiso insulation, and engineered metal roofing and wall panel systems for commercial and residential buildings.

MT — KEY STATS

Name:	ArcelorMittal SA
Stock buyback:	MT buyback
Website:	www.arcelormittal.com
Sector:	Non-Precious Metals & Non-Metallic Mining
Number of ETFs Holding MT:	22 (see which ones)

MT DIVIDEND HISTORY

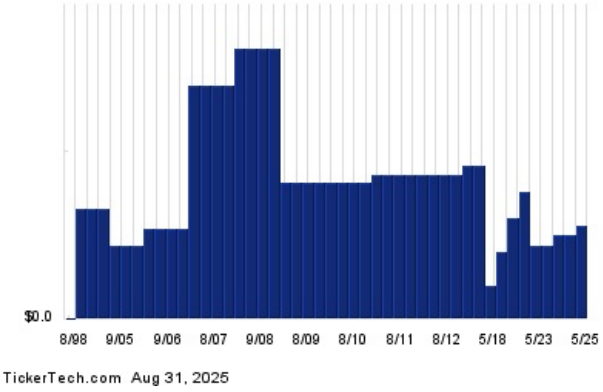

MT — 1.6% YIELD

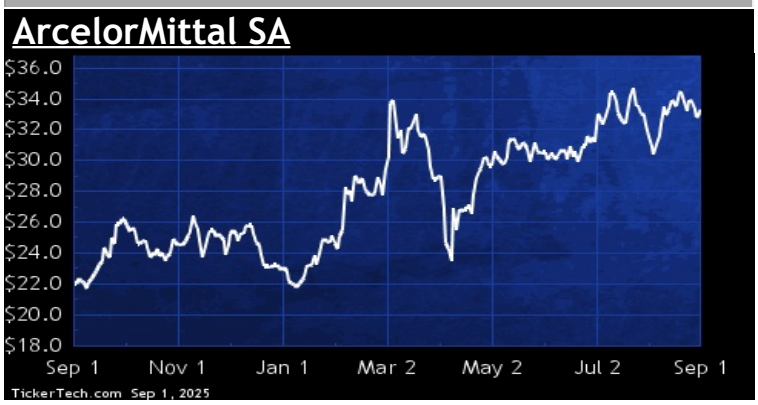

ArcelorMittal SA is a Luxembourg-based holding company. Co., via its subsidiaries, owns and operates steel, iron ore manufacturing and coal mining facilities in Europe, North and South America, Asia, and Africa. Co. is organized in five operating segments: NAFTA; Brazil; Europe; Africa and Commonwealth of Independent States (ACIS), and Mining. The NAFTA, Brazil, Europe, and ACIS segments produce flat, long, and tubular products including slabs, hot-rolled coil, cold-rolled coil, coated steel products, among others.

Preferred: MTCN

BALL — KEY STATS

Name:	Ball Corp
Stock buyback:	BALL buyback
Website:	www.ball.com
Sector:	Metals Fabrication & Products
Number of ETFs Holding BALL:	201 (see which ones)

BALL DIVIDEND HISTORY

BALL — 1.5% YIELD

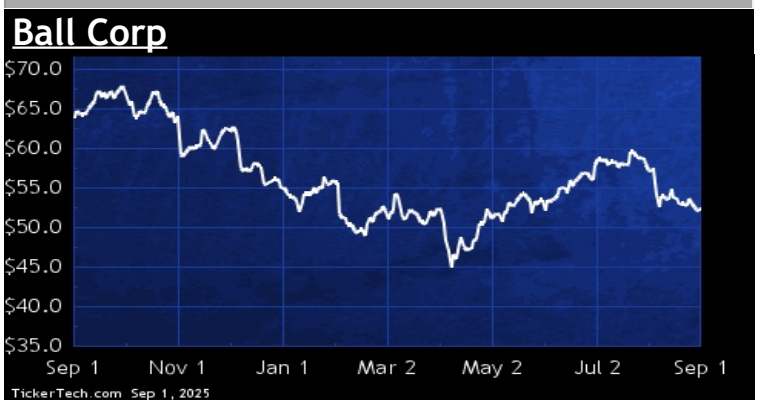

Ball Corporation (Ball) supplies sustainable aluminum packaging solutions for beverage, personal care and household products customers. Its packaging products are produced for a variety of end uses. Co. sell its aluminum packaging products mainly to large, multinational beverage, personal care and household products companies. Co. operates in three segments: Beverage packaging, North and Central America; Beverage packaging, EMEA, and Beverage packaging, South America. The Beverage packaging North and Central America segment manufactures and sells aluminum beverage containers throughout the U.S., Canada, and Mexico.

NC — KEY STATS

Name:	NACCO Industries Inc
Stock buyback:	NC buyback
Website:	www.nacco.com
Sector:	Metals & Mining
Number of ETFs Holding NC:	41 (see which ones)

NC DIVIDEND HISTORY

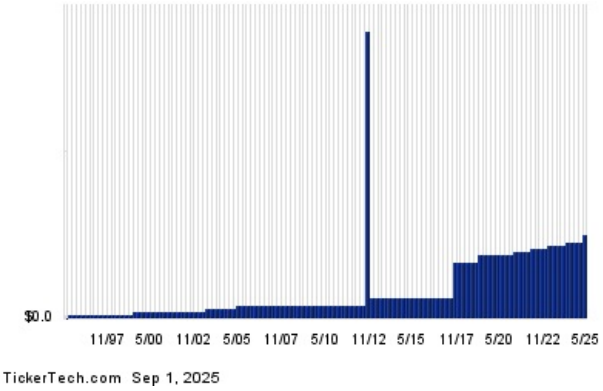

NC — 2.6% YIELD

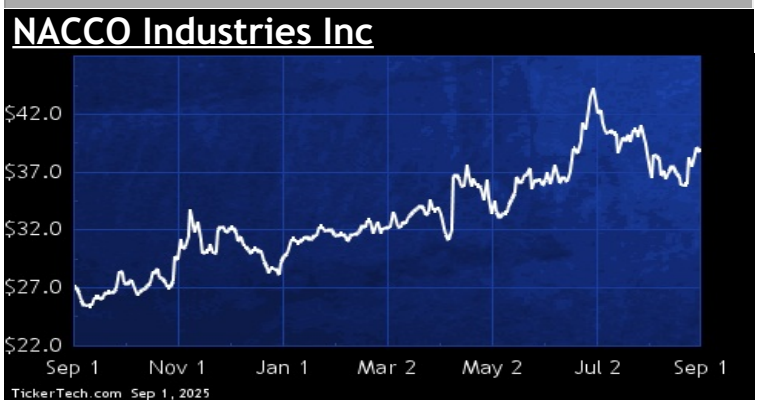

NACCO Industries, Inc. is a holding company. It brings natural resources to life by delivering aggregates, minerals, reliable fuels and environmental solutions through its robust portfolio of NACCO Natural Resources businesses. Co.'s segments include Coal Mining, North American Mining (NAMining) and Minerals Management. The Coal Mining segment operates surface coal mines for power generation companies. The NAMining segment is a mining partner for producers of aggregates, activated carbon, lithium and other industrial minerals. The Minerals Management segment, which includes the Catapult Mineral Partners (Catapult) business, acquires and promotes the development of mineral interests.

STLD — KEY STATS

Name:	Steel Dynamics Inc.
Stock buyback:	STLD buyback
Website:	www.steeldynamics.com
Sector:	Non-Precious Metals & Non-Metallic Mining
Number of ETFs Holding STLD:	267 (see which ones)

STLD DIVIDEND HISTORY

STLD — 1.5% YIELD

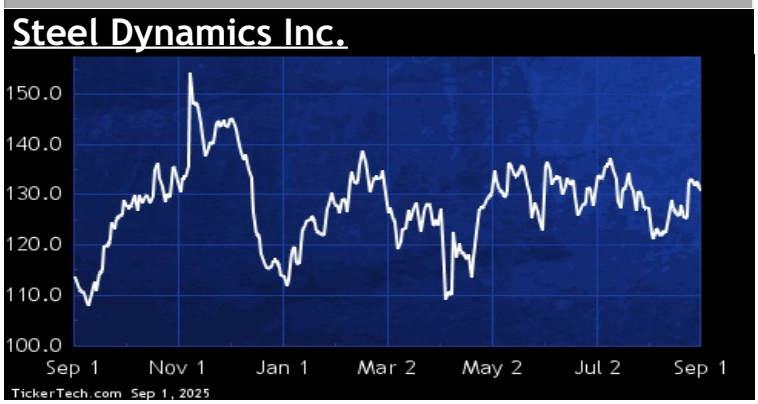

Steel Dynamics, Inc. is a steel producer and metal recycler in the North America. Its segments include Steel Operations, Metals Recycling Operations, Steel Fabrication Operations and Aluminum Operations. Steel Operations segment consists primarily of steelmaking and various coating operations. Metals Recycling operations segment include both ferrous and nonferrous scrap metal processing, transportation, marketing, brokerage and scrap management services, strategically located primarily in close proximity to its steel mills and other end-user scrap consumers, across the U.S., and Central and Northern Mexico.

CCK — KEY STATS

Name:	Crown Holdings Inc
Stock buyback:	CCK buyback
Website:	www.crowncork.com
Sector:	Metals Fabrication & Products
Number of ETFs Holding CCK:	164 (see which ones)

CCK DIVIDEND HISTORY

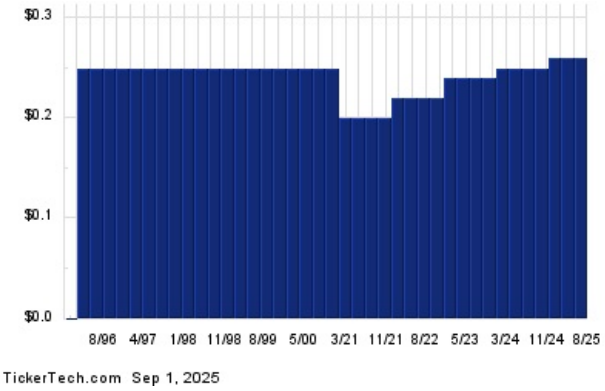

CCK — 1.1% YIELD

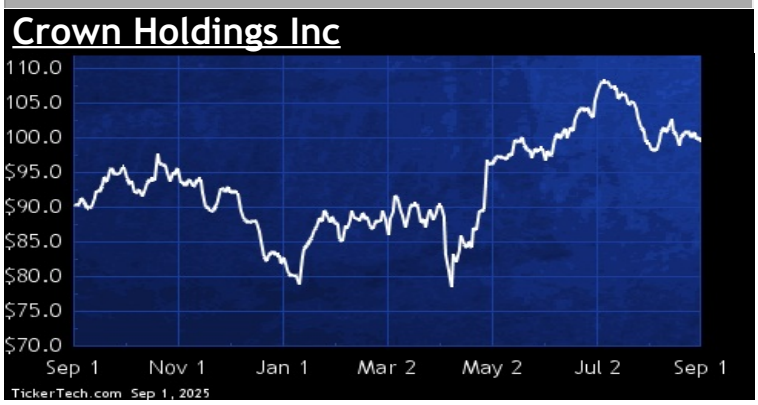

Crown Holdings, Inc. designs, manufactures and sells packaging products for consumer goods and industrial products. Co.'s segments include Americas Beverage, European Beverage, Asia Pacific, Transit Packaging and Other. The Americas Beverage segment manufactures infinitely recyclable aluminum beverage cans and ends, glass bottles, steel crowns and aluminum caps. The European Beverage segment manufactures infinitely recyclable aluminum beverage cans and ends in Europe, the Middle East and North Africa. The Asia Pacific segment consists of beverage can and non-beverage can operations, primarily food cans and specialty packaging.

RGLD — KEY STATS

Name:	Royal Gold Inc
Website:	www.royalgold.com
Sector:	Precious Metals
Number of ETFs Holding RGLD:	168 (see which ones)

RGLD DIVIDEND HISTORY

RGLD — 1.0% YIELD

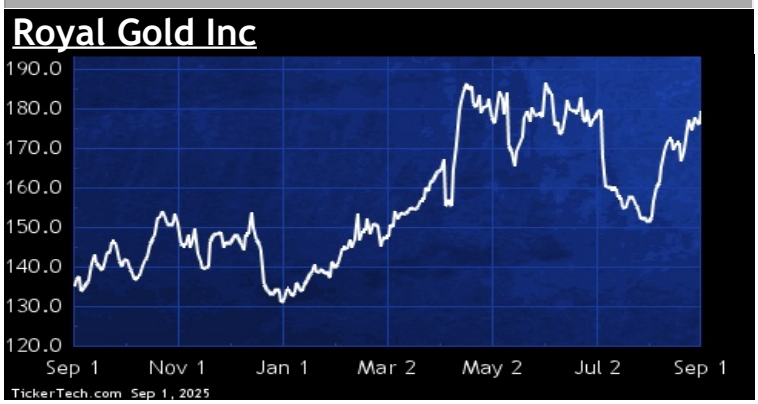

Royal Gold, Inc. is a precious metals stream and royalty company engaged in the acquisition and management of precious metal streams, royalties and similar production-based interests. Co.'s segments include Acquisition and Management of Stream Interests, and Acquisition and Management of Royalty Interests. The Acquisition and Management of Stream Interests segment includes a metal stream, which is a purchase agreement that provides the right to purchase all or a portion of one or more metals produced from a mine, at a price determined for the life of the transaction by the purchase agreement.

CARR — KEY STATS

Name:	Carrier Global Corp
Stock buyback:	CARR buyback
Website:	www.carrier.com
Sector:	Metals Fabrication & Products
Number of ETFs Holding CARR:	247 (see which ones)

CARR DIVIDEND HISTORY

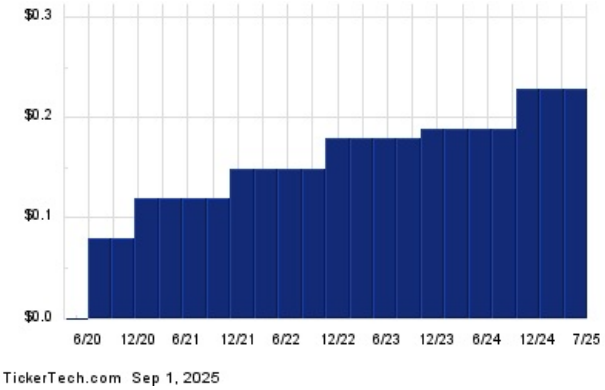

CARR — 1.4% YIELD

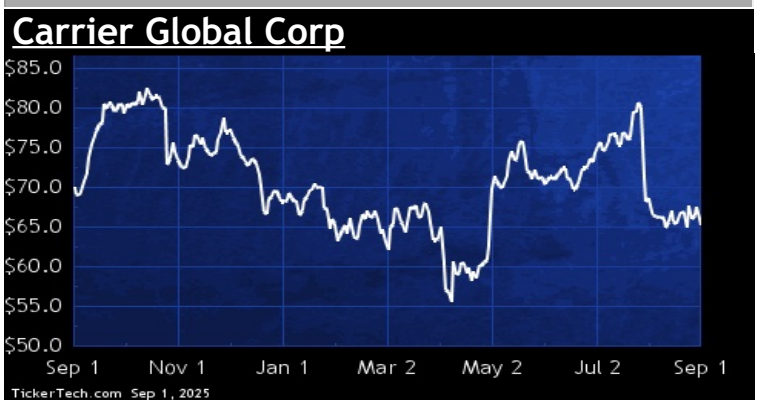

Carrier Global Corporation is engaged in offering intelligent climate and energy solutions with a focus on providing differentiated, digitally enabled lifecycle solutions. Co. operates through three segments: HVAC, Refrigeration, and Fire & Security. Its HVAC segment provides products, controls, services and solutions to meet the heating, cooling and ventilation needs of residential and commercial customers. Its Refrigeration segment includes transport refrigeration and monitoring products, services and digital solutions for trucks, trailers, shipping containers, and intermodal and rail.

Nothing in Dividend Channel is intended to be investment advice, nor does it represent the opinion of, counsel from, or recommendations by BNK Invest Inc. or any of its affiliates, subsidiaries or partners. None of the information contained herein constitutes a recommendation that any particular security, portfolio, transaction, or investment strategy is suitable for any specific person. All viewers agree that under no circumstances will BNK Invest, Inc,. its subsidiaries, partners, officers, employees, affiliates, or agents be held liable for any loss or damage caused by your reliance on information obtained. By visiting, using or viewing this site, you agree to the following Full Disclaimer & Terms of Service. Video widget and dividend videos powered by Market News Video. Quote data delayed at least 20 minutes; data powered by Ticker Technologies, and Mergent. Contact Dividend Channel; Meet Our Editorial Staff.